

# Designed for quality, engineered for efficiency

Experience a safer and more open world





# Experience a new level of uptime and operational efficiency

Because this new range of dock levelers is IoTenabled, it opens up a new era of opportunities for your docking operations.

Through our digital platform, ASSA ABLOY *Insight*, you can boost the uptime and reliability of your dock leveler by monitoring wear and tear – and make better sustainable decisions using data and analytics.

And in combination with our IoT-enabled docking doors, you can enjoy the convenience of remotely monitoring the status of any and all your docking stations anytime, anywhere.

#### "It's not just a new dock leveler. It's a gamechanger"

"We literally said to ourselves, let's not limit ourselves in any way. There are fewer components and the entire system is constructed from high-grade S355 steel. But it's the quality and the safety that really set this apart. I don't think you can compare this new range of dock levelers with any we have ever produced before."

Mads Bertelsen, Product Manager, ASSA ABLOY

### This is smart robustness


Designed to be integrated seamlessly into your loading bay operations – and protect your workers from loading bay dangers – this new range of dock levelers combines connectivity and intelligent engineering with hardwearing durability. We call it smart robustness.

## High-grade S355 steel throughout

We refuse to compromise on quality or durability and use only high-grade S355 steel throughout the range to safeguard high performance and the longest possible lifetime for your docking operations.

### Fewer components, easier maintenance

This new range of dock levelers is designed with fewer components to minimize the potential for parts needing replacing. The result is a system built to deliver dependable performance and require minimal maintenance.



**1.** Lift cylinder fixed directly on the shaft to meet the highest safety requirements

**2.** Hydraulic housing reducing vibrations during loading to significantly improve durability and accessibility for service inspection



**3.** Dual lip guide rollers deliver smooth, precise movement during extension and retraction



**4.** Self-positioning safety props improve both operational and maintenance safety, and can be put in position by one person in two simple steps



**5.** Robust resting position support ensures the entire system is stable and secure while not in use

# One tough dock leveler range for any application


Available in both teledock and swingdock versions – and for both interior loading bay or exterior load house installation – this new range has the versatility to suit your specific loading bay needs.



Teledock

#### **ASSA ABLOY DL6220T**

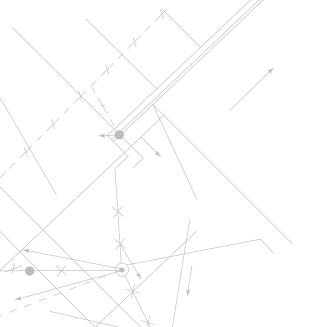
The telescopic lip brings flexibility to adjust on the available space of the truck bed



#### Teledock Autodock

#### ASSA ABLOY DL6220TA

Telescopic lip and installed in a load house to provide space-saving in your building





### equipment

Swingdock

Autodock

truck bed and suit all

type of handling

Swingdock

**ASSA ABLOY DL6210S** 

The swingdock model has a bent, bevelled lip for smooth transition to

#### ASSA ABLOY DL6210SA

Bent, bevelled lip and installed in a load house to provide space-saving in your building



# Extend its lifetime and control your costs

Your own tailored service agreement puts you in complete control of your ASSA ABLOY systems, your processes and your costs.

With a range of optional digital services, we are also able to take preemptive measures to protect the smooth running of your system and ensure service never disrupts your business.

The starting point is to decide whether your agreement should focus on maintaining your system or optimizing its performance throughout its lifetime. From there we can tailor your own service agreement together.





Preventative maintenance and inspection service as standard. Digital services optional. Our most advanced and comprehensive service agreement, including a range of digital services.

© ASSA ABLOY | BR.DL62/en

The ASSA ABLOY Group is the global leader in access solutions. Every day, we help billions of people experience a more open world. **Entrance Systems** 

ASSA ABLOY Entrance Systems provides solutions for efficient and safe flow of goods and people. Our offering includes a wide range of automated pedestrian, industrial and residential doors, loading dock equipment, perimeter fencing and service.



