Speedgate ASSA ABLOY SG Expression



Experience a safer and more open world




The art of motion

Humans crave experiences. When we step into a building, the first thing we notice is the atmosphere: how smoothly we move from space to space, how organic the ambience is... And how we feel inside.

This is the essence of "Moving by Design". A harmonious fusion of motion and emotion. Because your building's visitors deserve nothing less.






ASSA ABLOY SG Expression Moving by design

Elements of Expression

We know how important it is for your brand expression to remain intact. That's why we designed the ASSA ABLOY SG Expression to be fully customizable to your interior's atmosphere – becoming an easy yet elegant way to showcase your own brand identity.

Card reader integration
for easy, user-friendly passage
Light bands for user guidance
LED Pictogram to improve people flow
Cabinet in different versions: Open, Center Glass, Boxed
Colors to enhance your building's atmosphere
Sensors for maximum safety and security





Give yourself more options




LED light bands

Enjoy the ambient lighting concept – specially designed to direct people flow.



Safety and security sensors

Your best chance against all jumpover and tailgating attempts.



LED Pictogram

An elegant, yet minimal way to show the passageway status of the speedgate.



Card reader integration

Your people flow experience has never been so smooth.



Accessories

Top mounting integration options

Face recognition integration

Ramp for finished floor installations


Options

Cabinet design: Open, Boxed or Center Glass

Cabinet lengths: 47.25" / 57.06" / 67" (1200 / 1450 / 1700mm)

Surface treatment: RAL

Inlay: RAL or customized



| Design | specifications |
|--------|----------------|
| Design | specifications |

| Power supply | 110 – 240 VAC, 50 / 60 Hz |
|--|--|
| Auxiliary voltage | 24 VDC |
| Operating temperature | 32° F to 122° F (+0° C to +50° C) |
| Passageway width range | 23.62" (600 mm) to 43.31" (1100 mm) |
| Wing heights | 39.37" (1000 mm) / 47.25" (1200 mm) / 70.86" (1800 mm) |
| Minimum opening /closing times | 0.7 seconds (depending on passageway width) |
| Mean cycles between failures (MCBF) | 10,000,000 mean cycles between failures (with recommended maintenance) |
| Noise level | 55 dB at 1 m distance |
| IP Protection | IP40 (conforms to EU standards) |
| Cabinet width | 4.437" (112.7 mm) |

Bold is beautiful





Follow your nature

With a wide range of colors, finishes and details, the ASSA ABLOY SG Expression frees you to transform your high-traffic areas into oases of calm.



Work with wow



Make a statement with the ASSA ABLOY SG Expression. Innovative design starts with having the right wow in mind – and at hand.



Reinvent a classic



Explore the most breathtaking ways of enhancing your building's aesthetic with the ASSA ABLOY SG Expression.











About the **iF DESIGN AWARD**

excellent design.

The iF Design brand is renowned worldwide for outstanding design services, and the iF DESIGN AWARD is one of the most important design prizes in the world. It honors design achievements in all disciplines: product, packaging, communication and service design, architecture and interior architecture as well as professional concept, user experience (UX) and user interface (UI). All award-winning entries are featured on *ifdesign.com*.

Since 1954, the iF DESIGN AWARD has been recognized as an arbiter of quality for





reddot winner 2024





About the RedDot AWARD

Design Concept was established in 2005 to identify and celebrate new design concepts and innovations, the precursors of tomorrow's great products.

Product Design sets out to find the year's best products. The products selected by the Red Dot Jury to win an award may be aesthetically appealing, functional, smart or innovative, but what they all have in common is their outstanding design.

Today, the award has become a professional and valuable platform to evaluate and recognise design projects for their design excellence.

Coordinating the details from start to finish

Architectural review:

- Professional advice for innovative and reliable solutions
- Customized specification development for your projects
- Code compliance review
- Review of shop drawings and submittals
- Integrated design and BIM

Project management and planning:

- Detailed review of site conditions and deficiency reports
- Execution of project milestones and deliverables
- Communication and coordination with key stake holders and other trades
- Project risk management and quality control

Expert installation:

SA ABLO

- Installation performed by ASSA ABLOY trained technicians and certified partners
- Project planning with other trades per your construction schedule
- Job site inspections and punch lists
- Coordination with building systems and other trades



Service and support after the sale:

- Single source convenience
- 24/7 service
- Local, regional, and national coverage
- Review of equipment operation and training



Discover the power of entrance solutions

High speed and automatic doors. Advanced security exit lanes. Cutting-edge digital solutions. We are there whenever people and goods need to move safely and smoothly in or out of any kind of venue. Our Security Entrance Control portfolio includes:

- Speedgates
- Full-height turnstiles
- Security Portals
- Security Revolving Doors
- Swing Gates
- Tripods
- Exit Lanes

Think about it: you may have already walked through an ASSA ABLOY sliding door at a supermarket or the airport this week. That's because our mission is to shape our industrial and commercial products and technology around your space – with tools to automate access and keep track of whoever's coming or going.

Today, this mission is more important than ever. Especially when it comes to securing your entrances: at any given moment, you might need to be safeguarding an audience at a commercial venue. Or you might be monitoring secure environments at a critical infrastructure project. No matter the situation, we offer security entrance control that can be fully tailored to your building – whether it's revolving doors, security portals, exit lanes or other solutions. They're all built for occasions where security is non-negotiable. And with best-in-class design, installation, and maintenance, we guarantee that your entrance will be ready for whatever the future brings too. The ASSA ABLOY Group is the global leader in access solutions. Every day, we help billions of people to experience a more open world.

ASSA ABLOY Entrance Systems provides solutions for efficient and safe flow of goods and people. Our offering includes a wide range of automated pedestrian, industrial and residential doors, loading dock equipment, perimeter fencing and service.



ASSA ABLOY Entrance Systems Tel: 1-866-237-2687 (US) • 1-888-608-9242 (Canada) securitycontrol.na.entrance@assaabloy.com assaabloyentrance.us • assaabloyentrance.ca Follow us:

